



### **KE Sink 30" x 18" - F/M**

Kitchen Sinks

Code: 2157 063

AISI 304 Stainless steel Foster brushed Flush-mount



#### **DETAILS**

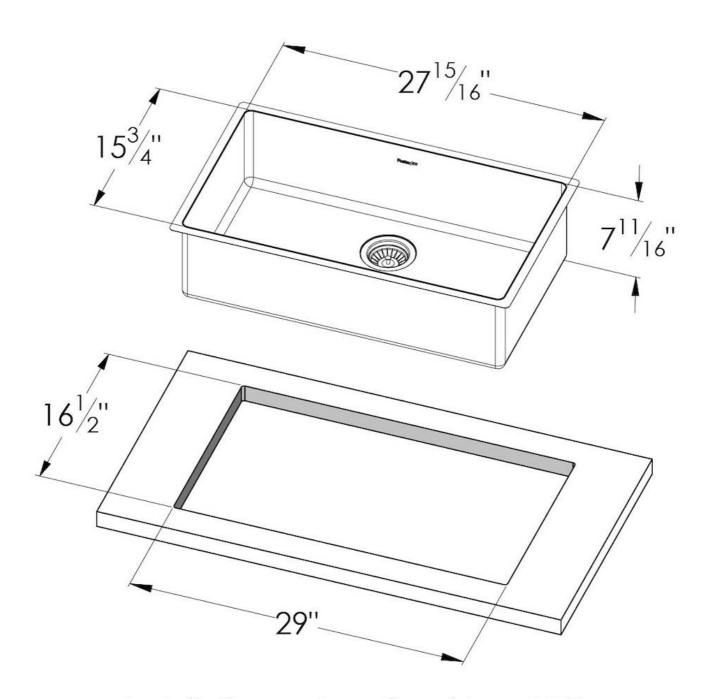
Edge/Installation Type	Flush-mount   Top-mount
Finish	Foster brushed
Series	KE
Texture	Foster brushed
Material	AISI 304 stainless steel
Thickness	18 Gauge (1.2 mm)
Overall dimensions	29 <sup>1/2</sup> " x 17 <sup>5/16</sup> "
Bowl dimension	1 bowl 27 <sup>15/16</sup> " x 15 <sup>3/4</sup> "
Bowls depht	7 11/16"



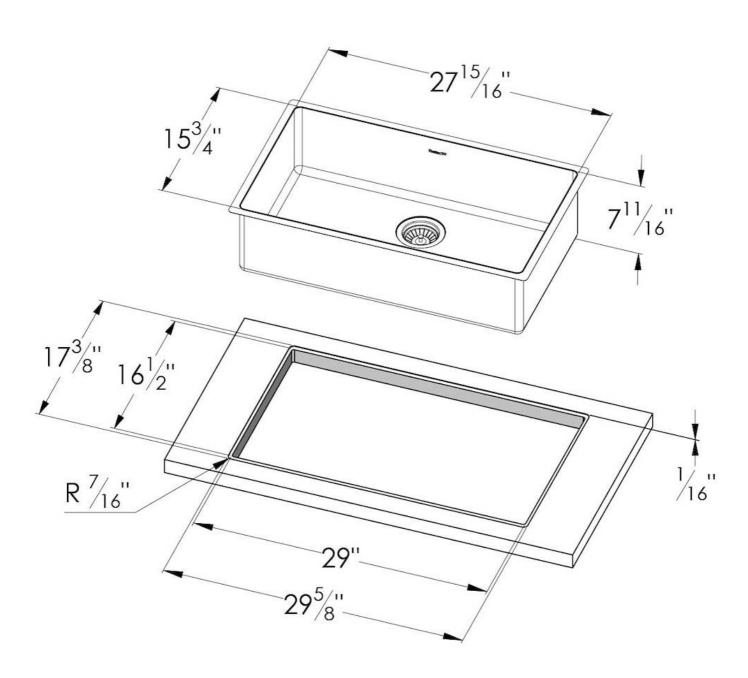
Flush-mount cut-out	See cut-out drawing
Overmount cut-out	29" x 16 ½"
Waste fitting type	3 ½" - with stainless steel basket
Underside	Protected with heavy duty undercoating
FEATURES	
Basket 3,5" waste fitting	The drain is equipped with a large 3.5" drain, with the practical basket cap that prevents the discharge of solid parts.
High thickness 1.2	1.2 mm thick steel. A significant thickness, which guarantees the maximum sturdiness and durability.
Small radius	Bowls with squared shapes with a modern design and an increased capacity, for a minimal aesthetics connected with an extreme practicity.

### **TECHNICAL DATA**

# Foster ==

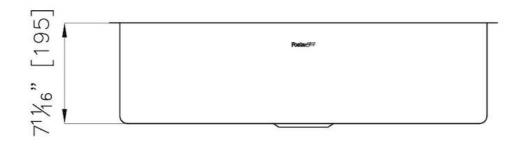


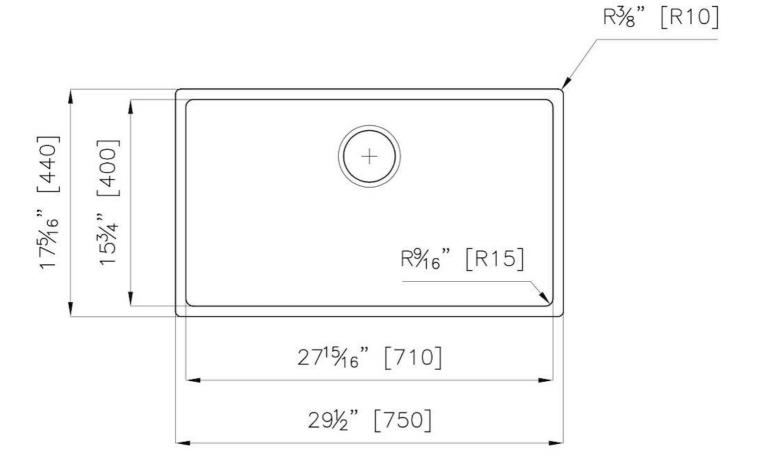
Installation on top of worktop - FTS



Flush-mount installation - FT

## Foster ==





### **GALLERY**





### **OPTIONAL ACCESSORIES**



Chopping Board



Grating kit complete with ring support and food collection tray



Iroko-wood sliding chopping board with stainless steel colander



Stainless Steel dishes holder



Stainless steel perforated pan



Twin Chopping Board



Waste disposer throat



White bowl



### **RECOMMENDED PAIRINGS**







Faucet Ponza

Milano Cooktop 4 burners inLine Milano Induction Cooktop 2 Plate